

#### ADDENDUM 3

#### ITB TDD 45-19

Security Office Remodeling, Audio-Visual System and Electronic Safety and Security Systems for Convention Center and Welcome Center

Date of Issue: May 21, 2019

Bid Submittal Deadline: The Bid Date and Time remain the same from Addendum #2.

This addendum addresses the following questions:

- 1. Drawing A401, Gen. Notes: Enlg. Plan, note 4 references drawing A400 for further details regarding finishes. There does not appear to be a drawing A400 included in these plans, will that sheet be provided?
  - a. Drawing A400 is not part of the bid set. The references to this sheet have been corrected and attached below.
- 2. Detail sections 3, 4, and 6 on drawing A401 appear to be missing the keynote numbers in the their respective areas, please advise?
  - a. An updated version of Drawing A401 has been provided below. Please reference this drawing when compiling your bid submission.
- 3. Will the security package be bid to the General Contractor?
  - a. The ITB 45-19 Convention Center project will be awarded as one bid to a general contractor. The submitted bid document must demonstrate an ability to complete all aspects of the job.
- 4. Drawing T110 shows 14 scheduling panels (noted as SP on the legend) but drawing TA301 equipment qty's calls for 1 qty. Could you confirm that we carry a qty of 14?
  - a. Scheduling panels quantity noted in equipment schedule should be 14 this is addressed in the attached revised TA301 sheet.
- 5. Drawing TA301 calls for 6 LG 65" Flat Panel Displays. The schematic shows 2 75" and 1 65" display. Should they all be 65" display and where are the other 3 displays located as they do not show on the drawings.
  - a. Schematic quantity is correct, please see the revised TA301 sheet attached.
- 6. We are being asked to supply 5qty 44 space racks but the locations is not called out where we are to deliver them. Can you confirm their exact location?
  - a. Racks are not required for this project please see the revised documents attached.
- 7. Where does the Crestron AMP-150-70 reside and what is tying to it?
  - a. Amp is not required for this project please see the revised documents attached.

- 8. No reflective ceiling plans are provided that show where the two JBL Control 26 ceiling loudspeakers are to be installed. Can you confirm their exact location?
  - a. Speakers are not required for this project, please see the revised documents attached.
- 9. What are the parameters we need to program the Crestron room scheduling by? What are the times and how many pages are required?
  - a. Room scheduling parameters are detailed in the attached sheet TA301, note 2.
- 10. The equipment list calls for Sharp LL-S201A-20 touch displays. Where do these reside and how do they connect to the system overall?
  - a. Noted touchscreen displays have been deleted, please see the revised documents attached.
- 11. What are the requirements of the Dell PowerEdge R440 Server? Size of hard drive, RAM, video card, etc....?
  - a. Server specifications have been provided in the attached sheet TA301, note 1.

#### The following documents are attached:

- Sheet A401 is attached with the following changes:
  - Deleted General Note #1 which referenced Sheet A400 which is not part of the bid set
  - o Blank Keynote references on Desk Elevations were corrected.
- Sheet TA301, TY001, TY 110-TY113, TY118, and TY401 includes the changes addressed in the questions above.
- Sign in sheet from May 9, 2019 pre-bid meeting.

# SECURITY RM ENLARGED FLOOR PLAN

WOMEN'S LOCKER RM COOLERS 277 MEN'S LOCKER RM 262 STAIR 04 SECURITY OFFICE VENDORS COOLER
275 4' - 2" SECURITY RM DIMENSION PLAN

SCALE: 1/4" = 1'-0"

MANUFACTURER: MOHAWK OWNER SUPPLIED OWNER INSTALLED NOTE: MATCH TO EXISTING HALL MATERIAL

MANUFACTURER: JOHNSONITE PRODUCT: MILLWORK MONARCH PRODUCT #: MW-01-M COLOR #: CHARCOAL WG 20 MATCH TO EXISTING BASE IN HALL CONTACT: NAME GINGER DYSON PHONE # 1.251.604.6897

MANUFACTURER: SHERWIN WILLIAMS PRODUCT: PAINT SEMI-GLOSS COLOR CODE: SW 7068 COLOR NAME #: GRIZZLE GRAY NOTE: MATCH TO RUBBER BASE COLOR

PRODUCT #: 7964 COLOR: SKYLINE WALNUT FINISH: STANDARD CONTACT:

# **GEN. NOTES: ENLG. PLAN**

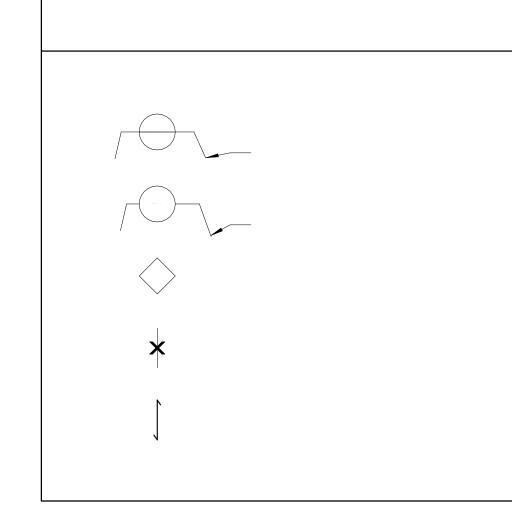
- FIELD VERIFY ALL EXISTING CONDITIONS PRIOR TO PERFORMING NEW WORK.
- THE CONTRACTOR SHALL PROVIDE REINFORCING BEHIND WALL MOUNTED AND CEILING MOUNTED EQUIPMENT. CONTRACTOR SHALL COORDINATE WORK WITH
- MECHANICAL, ELECTRICAL AND PLUMBING DRAWINGS. REFER TO FINISH LEGEND ON SHEET A400 FOR MORE
- INFORMATION ABOUT FINISHES SHOWN ON THIS SHEET. PROVIDE POSITIVE SLOPE TOWARDS ALL FLOOR DRAINS.

# **GENERAL NOTES: RCP**

1. NOT USED.)
2. ALL ACCESS PANEL LOCATIONS TO BE COORDINATED WITH MECHANICAL, ELECTRICAL, PLUMBING AND FIRE SPRINKLER

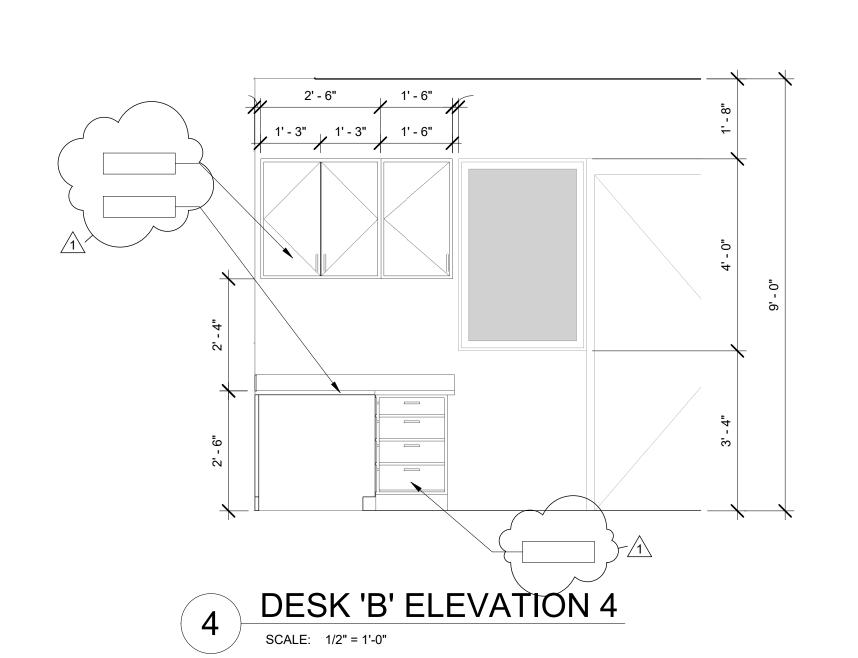
REPLACE CEILINGS AT NEW HEIGHT IN RESTROOMS #1 TO #6, UPGRADING FIXTURES WHERE POSSIBLE. SEE ELECTRICAL FOR LIGHTING FIXTURE SCHEDULE. WHERE APPLICABLE, ALL FIRE SPRINKLER HEADS AND ELECTRICAL FIXTURES SHALL BE CENTERED WITHIN CEILING

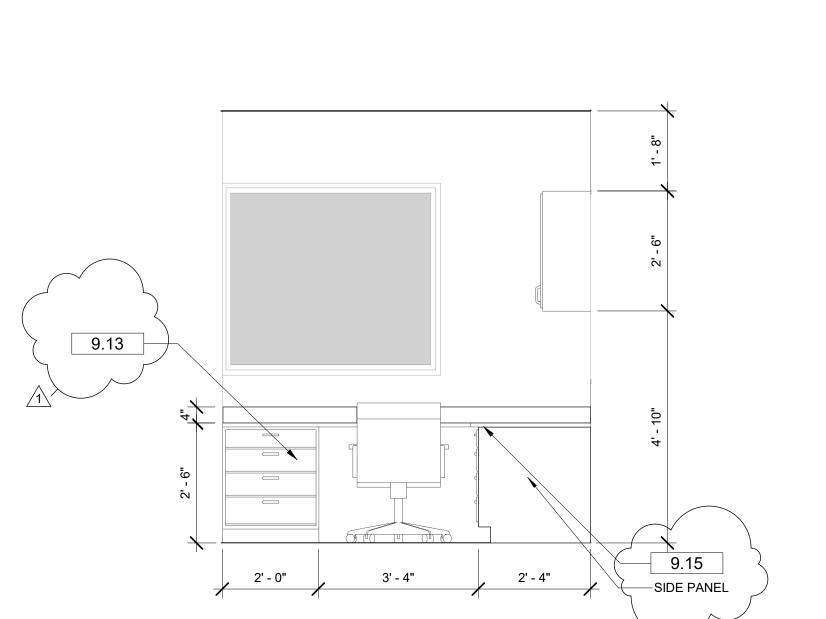
IF ANY ITEMS INDICATED ON THE DRAWINGS ARE IN CONFLICT WITH ONE ANOTHER, CONTRACTOR IS RESPONSIBLE FOR BRINGING TO ARCHITECT FOR FURTHER CLARIFICATION ON DESIGN INTENT.



## **KEYNOTES**

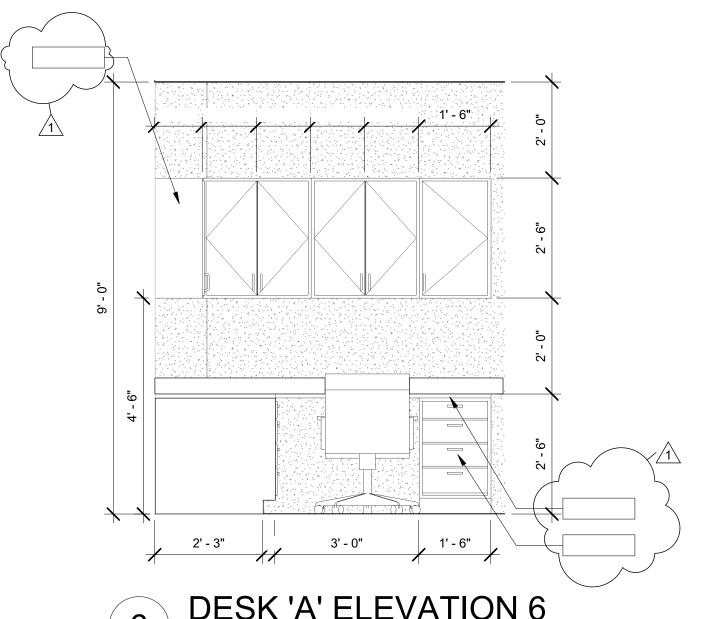
R DESCRIPTION
PL- 1 LAMINATE: WILSONART, SKYLINE WALNUT, STANDARD
LAMINATE SS-1 SOLID SURFACE: LIVING STONE, SHORELINE #L713





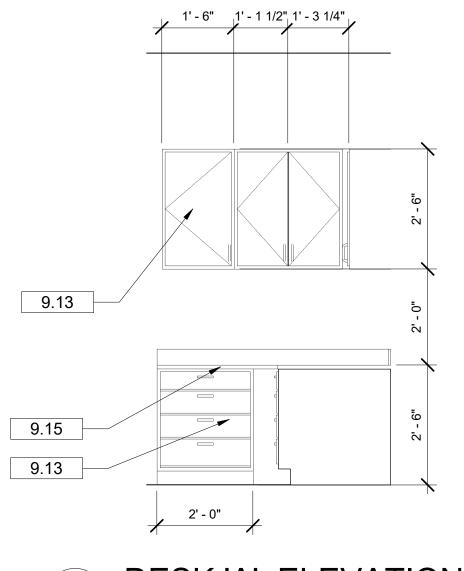
DESK 'B' ELEVATION 3

SCALE: 1/2" = 1'-0"



DESK 'A' ELEVATION 6

SCALE: 1/2" = 1'-0"



DESK 'A' ELEVATION 5

SCALE: 1/2" = 1'-0"

OWNERSHIP OF SERVICE

INDIVIDUALLY LIABLE FOR NEGLIGENCE.

**BID DOCUMENTS** 

REMODE

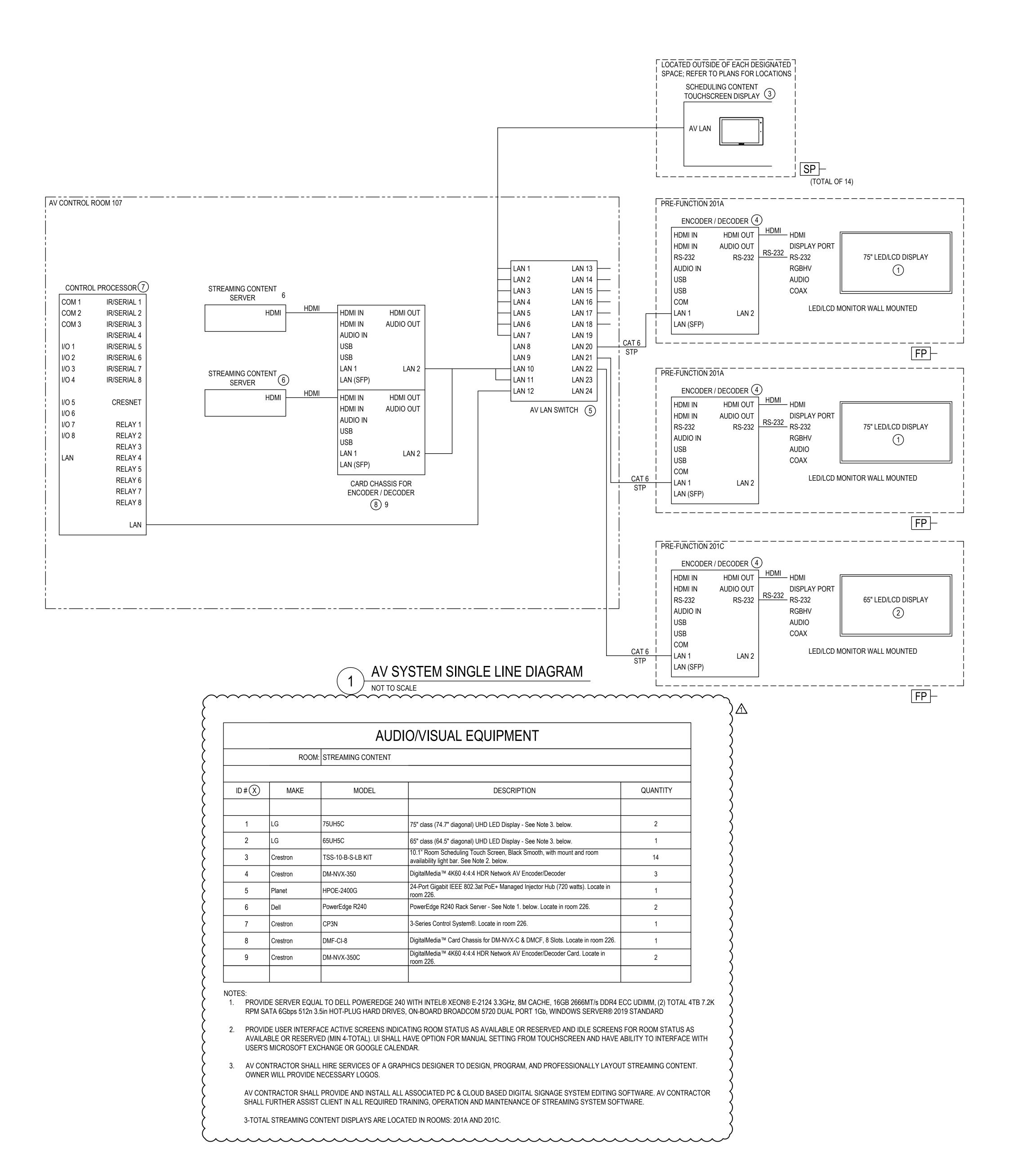
CONVENTION CENTER

). 4 SECURITY

05-16-19 Addendum #3 ENLARGED PLAN -

**SECURITY** ROOM 17057.4 JANUARY 2019

Designer A401



DAG ARCHITECTS INC.

1223 AIRPORT ROAD

DESTIN, FL 32541

TELEPHONE: 850-837-8152

AA-C000745

OWNERSHIP OF SERVICE
ALL REPORTS, PLANS, SPECIFICATIONS, COMPUTER FILES, FIELDATA, NOTES AND OTHER DOCUMENTS AND INSTRUMENTS PREPARED BY THE CONSULTANT AS AN INSTRUMENT OF SERVICES SHALL REMAIN THE PROPERTY OF THE CONSULTANT THE CONSULTANT SHALL RETAIN ALL COMMON LAW, STATUTORY AND OTHER RESERVED RIGHTS, INCLUDING THE COPYRIGHT THERETO. PURSUANT TO FLORIDA STATUTES,

BID DOCUMENTS

SECTION 558.0035, AN INDIVIDUAL EMPLOYEE OR AGENT MAY NOT BE HELD INDIVIDUALLY LIABLE FOR NEGLIGENCE.

ALD COAST CONVENTION CENTER
ADER NO. 4 SECURITY OFFICE REMODEL
CONTROLS

REVISIONS:

No. Description Date

1 ADDENDUM 3 05-16-19

AV SYSTEM SINGLE LINE

 Project number
 17057.4

 Dated
 JANUARY 2019

 PIC
 JAL

 PM
 TBG

 TΛ2Ω1

TA301

DEVICE SYMBOL	SYMBOL SUBSCRIPT - TYPE 'x'	DESCRIPTION	CAT 6A STP (QTY)	OTHER CABLING	RG-6 COAX (QTY)	FIBER DUAL STRAND (QTY)	JACK/MODULE TYPE	JACK/MODULE COLOR	MOUNTING HEIGHT AFF (UNO)
CAMERA SURVEILLANCE SYSTEM (CCTV)									
	1	CEILING MOUNTED CAMERA - INTERIOR	(1)	-	-	-	RJ-45	BLUE	SEE DETAIL
CAM	2	CEILING MOUNTED CAMERA - INTERIOR	(1)		- -		RJ-45	BLUE	SEE DETAIL
(	3	CEILING MOUNTED CAMERA - INTERIOR	(1)	-	-	-	RJ-45	BLUE	SEE DETAIL
CAM PEN	-	PENDANT MOUNTED CAMERA - EXTERIOR	(1)	-		-	RJ-45	BLUE	SEE DETAIL
CAM	-	CEILING MOUNTED CAMERA - EXTERIOR	(1)	-	-	-	RJ-45	BLUE	SEE DETAIL
CAM	-	CORNER MOUNTED CAMERA - EXTERIOR	(1)	-	-	-	RJ-45	BLUE	SEE DETAIL
<u>(CAM)</u>	-	WALL MOUNTED CAMERA - INTERIOR	(1)	-	-	-	RJ-45	BLUE	SEE DETAIL
CAM_ EXT	-	WALL MOUNTED CAMERA - EXTERIOR	(1)	-	-	-	RJ-45	BLUE	SEE DETAIL
CFP-	-	WALL MOUNTED CCTV FLAT PANEL LED/LCD DISPLAY	-	SEE DIAGRAM	-	-	-	-	SEE DETAIL
	ACCESS CONTROL SYSTEM (ACS)								
-CR	-	CARD READER - EXTERIOR	-	SEE DIAGRAM	-	-	-	-	48", SEE DETAIL
INTRUSION DETECTION SYSTEM (IDS)									
-KP	-	WALL MOUNT KEY PAD	-	SEE DIAGRAM	-	-	-	-	48", SEE DETAIL
(GB)	-	CEILING MOUNT GLASS BREAK SENSOR	-	SEE DIAGRAM	-	-	-	-	SEE PLAN
MD	-	CEILING MOUNT MOTION DETECTOR	-	SEE DIAGRAM	-	-	-	-	SEE PLAN

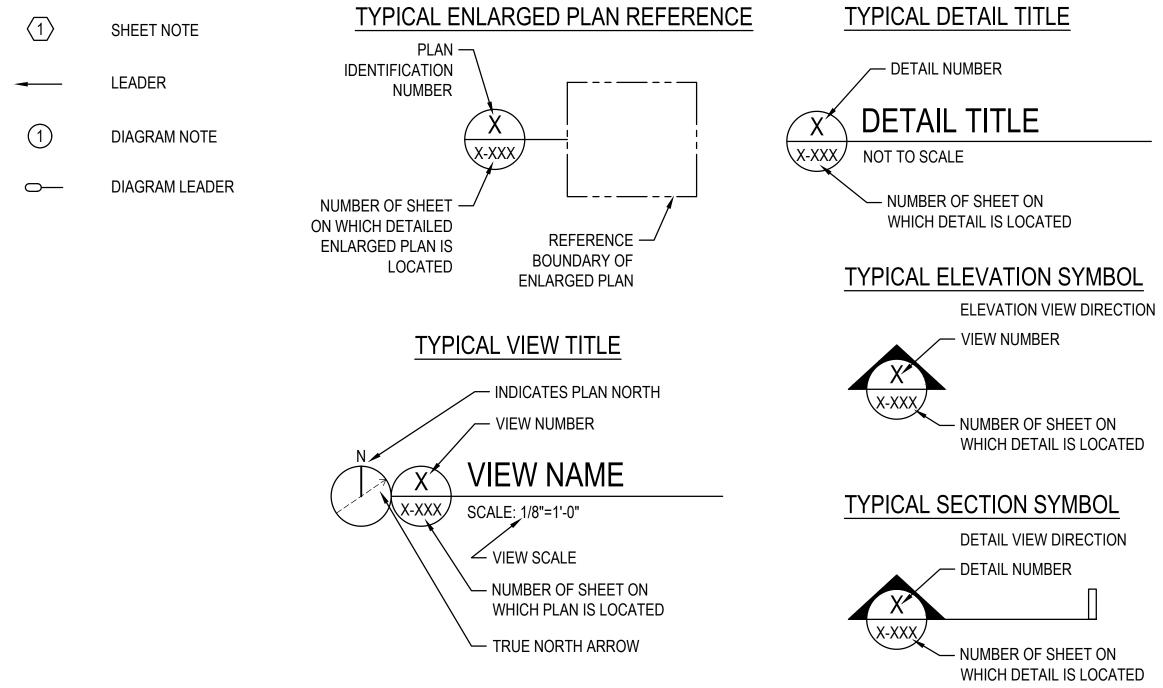
SECURITY EQUIPMENT RESPONSIBILITY MATRIX								
	RESPONSIBILITY:							
		CFCI	CFOI	OFOI	OFCI	OTHERS		
	ACCESS CONTROL SYSTEM	X						
	INTRUSION DETECTION SYSTEM	Χ						
TYPE:	CAMERA SYSTEM (CCTV)	Χ						
EQUIP.	SECURITY NETWORK SWITCH(ES)	Х						
	SECURITY CABINET(S)	Χ						
	UPS's	Χ						

#### PROJECT NOTES:

- 1. CONTRACTOR SHALL REMOVE EXISTING CAMERA SYSTEM, DEVICES AND CABLING BACK TO SOURCE. COORDINATE PATCHING / PAINTING TOUCH-UP'S WITH OWNER'S REPRESENTATIVE.
- 2. FOR ALL NEW DEVICES ON MAIN FLOOR, ROUTE ALL DEVICE CONDUIT BELOW SLAB (UNO) ATTACHED TO CEILING STRUCTURE IN PARKING GARAGE TO LOCATION OF SERVING EQUIPMENT ROOM.

SECURITY EQUIPMENT RESPONSIBILITY MATRIX						
RESPONSIBILITY:						
	CFCI	CFOI	OFOI	OFCI	OTHERS	
ACCESS CONTROL SYSTEM	X					
INTRUSION DETECTION SYSTEM	X					
CAMERA SYSTEM (CCTV)	Х					
SECURITY NETWORK SWITCH(ES)	Х					
SECURITY CABINET(S)	X					
UPS's	Х					

SYSTEM	<b>IS ANNOTAT</b>	<u>ION LEGEND</u>
<b>(1)</b>	SHEET NOTE	TYPICA





**REVISIONS:** 

ADDENDUM 3

SECURITY

LEGEND

TY001

JANUARY 2019

TBG

As indicated

Date 05-16-19

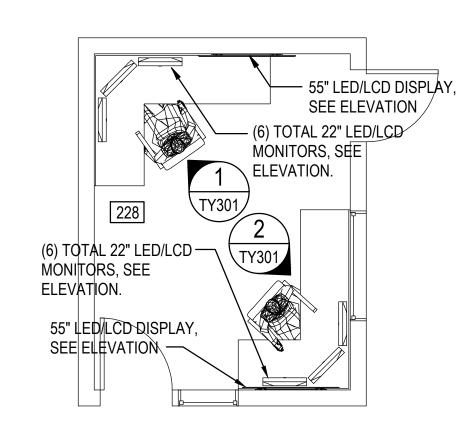
DAG ARCHITECTS INC. 1223 AIRPORT ROAD DESTIN, FL 32541 TELEPHONE: 850-837-8152

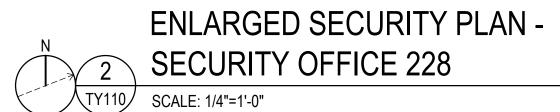
OWNERSHIP OF SERVICE
ALL REPORTS, PLANS, SPECIFICATIONS, COMPUTER FILES, FIELD
DATA, NOTES AND OTHER DOCUMENTS AND INSTRUMENTS
PREPARED BY THE CONSULTANT AS AN INSTRUMENT OF
SERVICES SHALL REMAIN THE PROPERTY OF THE CONSULTANT.
THE CONSULTANT SHALL RETAIN ALL COMMON LAW,
STATISTORY AND OTHER DESERVICED RICHTS, INCLUDING THE

STATUTORY AND OTHER RESERVED RIGHTS, INCLUDING THE COPYRIGHT THERETO. PURSUANT TO FLORIDA STATUTES, SECTION 558.0035, AN INDIVIDUAL EMPLOYEE OR AGENT MAY NOT BE HELD INDIVIDUALLY LIABLE FOR NEGLIGENCE.

BID DOCUMENTS

AA-C000745

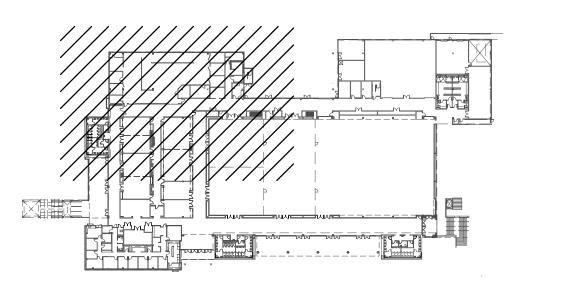






### KEY NOTES:

- 1. PRIMARY SERVING LOCATION OF ACCESS CONTROL AND CAMERA
- SERVING LOCATION OF ACCESS CONTROL AND CAMERA SYSTEM.
- 3. MOUNT CAMERA TO BOTTOM OF CEILING TRUSS, TYPICAL ALL CAMERA LOCATED IN BANQUET HALL.



MATCHLINE

CAM) MATCHLINE



DAG ARCHITECTS INC. 1223 AIRPORT ROAD

DESTIN, FL 32541 TELEPHONE: 850-837-8152 AA-C000745 OWNERSHIP OF SERVICE
ALL REPORTS, PLANS, SPECIFICATIONS, COMPUTER FILES, FIELD DATA, NOTES AND OTHER DOCUMENTS AND INSTRUMENTS PREPARED BY THE CONSULTANT AS AN INSTRUMENT OF SERVICES SHALL REMAIN THE PROPERTY OF THE CONSULTANT. THE CONSULTANT SHALL RETAIL ALL COMMON LAW, STATUTORY AND OTHER RESERVED RIGHTS, INCLUDING THE COPYRIGHT THERETO. PURSUANT TO FLORIDA STATUTES, SECTION 558.0035, AN INDIVIDUAL EMPLOYEE OR AGENT MAY NOT BE HELD INDIVIDUALLY LIABLE FOR NEGLIGENCE.

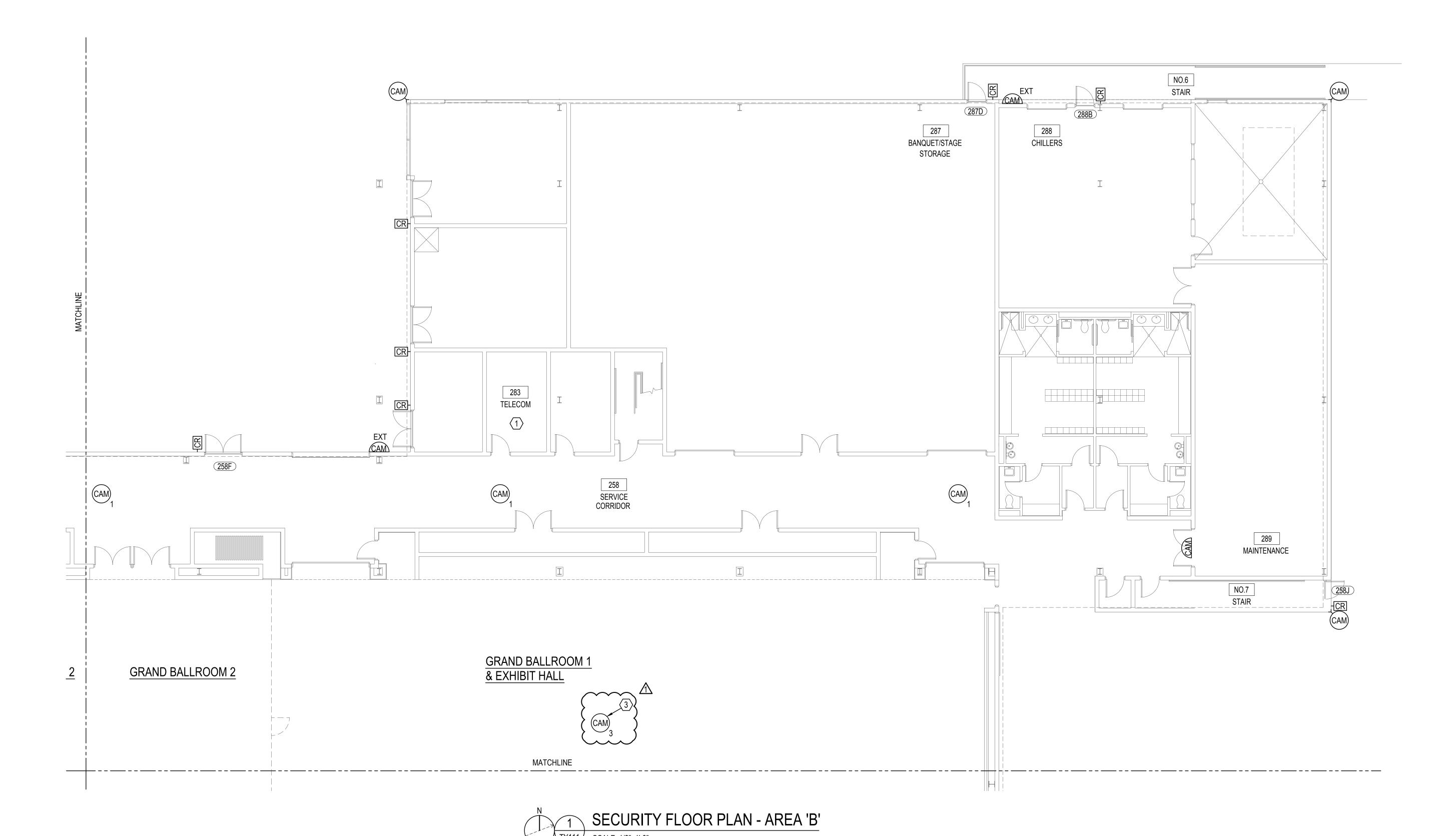
BID DOCUMENTS

REMODE

REVISIONS: Date 05-16-19 ADDENDUM 3

> SECURITY FLOOR PLAN - AREA 'A'

JANUARY 2019 TBG TY110

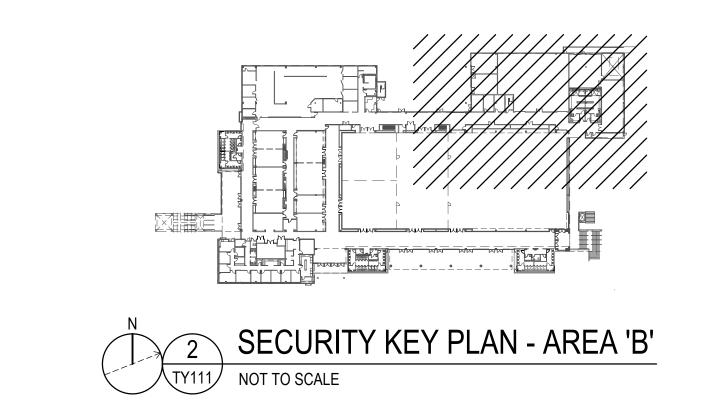



KEY NOTES:

PRIMARY SERVING LOCATION OF ACCESS CONTROL AND CAMERA SYSTEM

2. SERVING LOCATION OF ACCESS CONTROL AND CAMERA SYSTEM.

3. MOUNT CAMERA TO BOTTOM OF CEILING TRUSS, TYPICAL ALL CAMERAS LOCATED IN BANQUET HALL.





OWNERSHIP OF SERVICE
ALL REPORTS, PLANS, SPECIFICATIONS, COMPUTER FILES, FIELD DATA, NOTES AND OTHER DOCUMENTS AND INSTRUMENTS PREPARED BY THE CONSULTANT AS AN INSTRUMENT OF SERVICES SHALL REMAIN THE PROPERTY OF THE CONSULTANT. THE CONSULTANT SHALL RETAIN ALL COMMON LAW, STATUTORY AND OTHER RESERVED RIGHTS, INCLUDING THE COPYRIGHT THERETO. PURSUANT TO FLORIDA STATUTES, SECTION 558.0035, AN INDIVIDUAL EMPLOYEE OR AGENT MAY NOT BE HELD INDIVIDUALLY LIABLE FOR NEGLIGENCE.

BID DOCUMENTS

REMODEL &

DERALD COAST CONVENTION CENTER

ORDER NO. 4 SECURITY OFFICE REN

SS CONTROLS

REVISIONS:

No. Description Date
1 ADDENDUM 3 05-16-19

SECURITY FLOOR PLAN - AREA 'B'

 Project number
 17057.4

 Dated
 JANUARY 2019

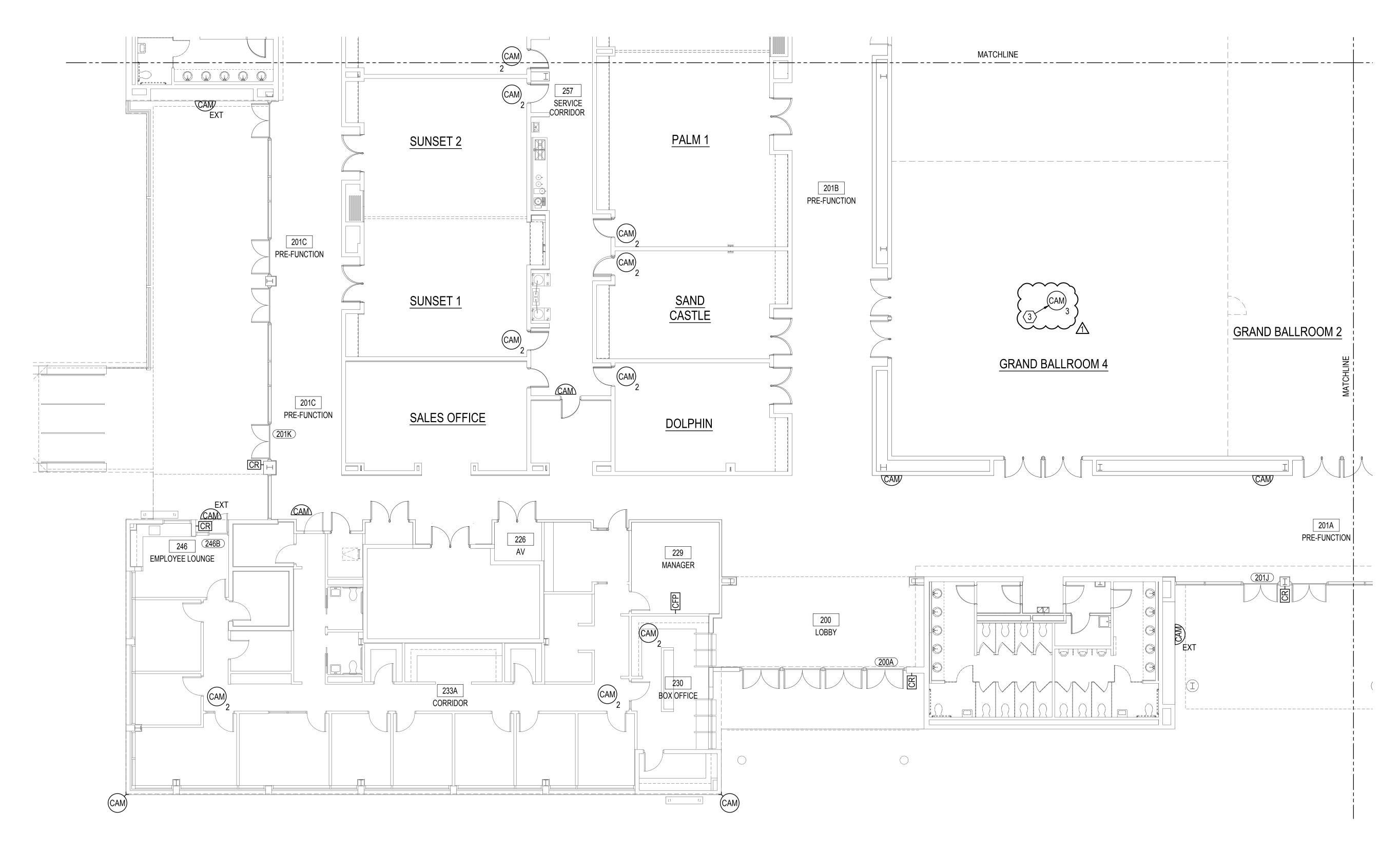
 PIC
 JAL

 PM
 TBG

 TY111

As indicated

8' 0' 8'

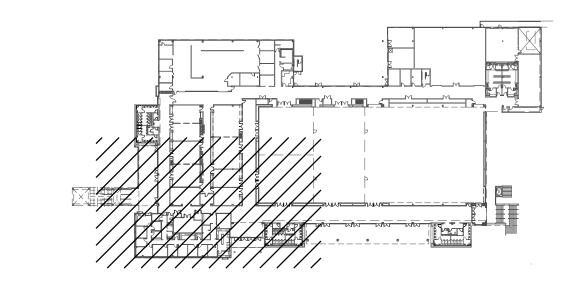


SECURITY FLOOR PLAN - AREA 'C'

SCALE: 1/8"=1'-0"

#### KEY NOTES:

- PRIMARY SERVING LOCATION OF ACCESS CONTROL AND CAMERA SYSTEM.
- 2. SERVING LOCATION OF ACCESS CONTROL AND CAMERA SYSTEM.
- 3. MOUNT CAMERA TO BOTTOM OF CEILING TRUSS, TYPICAL ALL CAMERA LOCATED IN BANQUET HALL.



SECURITY KEY PLAN - AREA 'C'

TY112 NOT TO SCALE

DAG ARCHITECTS INC.
1223 AIRPORT ROAD

DAG ARCHITECTS INC.

1223 AIRPORT ROAD

DESTIN, FL 32541

TELEPHONE: 850-837-8152

AA-C000745

OWNERSHIP OF SERVICE

ALL REPORTS, PLANS, SPECIFICATIONS, COMPUTER FILES, FIELD

DATA, NOTES AND OTHER DOCUMENTS AND INSTRUMENTS

PREPARED BY THE CONSULTANT AS AN INSTRUMENT OF

SERVICES SHALL REMAIN THE PROPERTY OF THE CONSULTANT.

THE CONSULTANT SHALL RETAIN ALL COMMON LAW,

STATUTORY AND OTHER RESERVED RIGHTS, INCLUDING THE

COPYRIGHT THERETO. PURSUANT TO FLORIDA STATUTES,

SECTION 558.0035, AN INDIVIDUAL EMPLOYEE OR AGENT MAY

NOT BE HELD INDIVIDUALLY LIABLE FOR NEGLIGENCE.

**BID DOCUMENTS** 

FICE REMODEL &

EMERALD COAST CONVENTION CENTER

SK ORDER NO. 4 SECURITY OFF

CESS CONTROLS

REVISIONS:

No. Description Date

1 ADDENDUM 3 05-16-19

SECURITY FLOOR PLAN - AREA 'C'

 Project number
 17057.4

 Dated
 JANUARY 2019

 PIC
 JAL

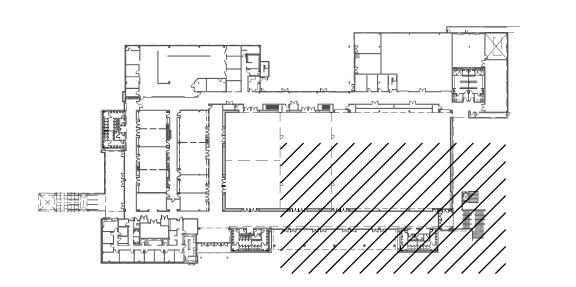
 PM
 TBG

KEY NOTES:

PRIMARY SERVING LOCATION OF ACCESS CONTROL AND CAMERA
SYSTEM

2. SERVING LOCATION OF ACCESS CONTROL AND CAMERA SYSTEM.

3. MOUNT CAMERA TO BOTTOM OF CEILING TRUSS, TYPICAL ALL CAMERAS LOCATED IN BANQUET HALL.



SECURITY KEY PLAN - AREA 'D'

TY113 NOT TO SCALE

DAG ARCHITECTS INC.
1223 AIRPORT ROAD
DESTIN, FL 32541
TELEPHONE: 850-837-8152

AA-C000745

OWNERSHIP OF SERVICE
ALL REPORTS, PLANS, SPECIFICATIONS, COMPUTER FILES, FIELD DATA, NOTES AND OTHER DOCUMENTS AND INSTRUMENTS PREPARED BY THE CONSULTANT AS AN INSTRUMENT OF SERVICES SHALL REMAIN THE PROPERTY OF THE CONSULTANT. THE CONSULTANT SHALL RETAIN ALL COMMON LAW, STATUTORY AND OTHER RESERVED RIGHTS, INCLUDING THE COPYRIGHT THERETO. PURSUANT TO FLORIDA STATUTES, SECTION 558.0035, AN INDIVIDUAL EMPLOYEE OR AGENT MAY NOT BE HELD INDIVIDUALLY LIABLE FOR NEGLIGENCE.

**BID DOCUMENTS** 

ENERALD COAST CONVENTION CENTER

K ORDER NO. 4 SECURITY OFFICE REMODE

ESS CONTROLS

REVISIONS:

No. Description Date

1 ADDENDUM 3 05-16-19

SECURITY FLOOR PLAN - AREA 'D'

Project number 17057.4

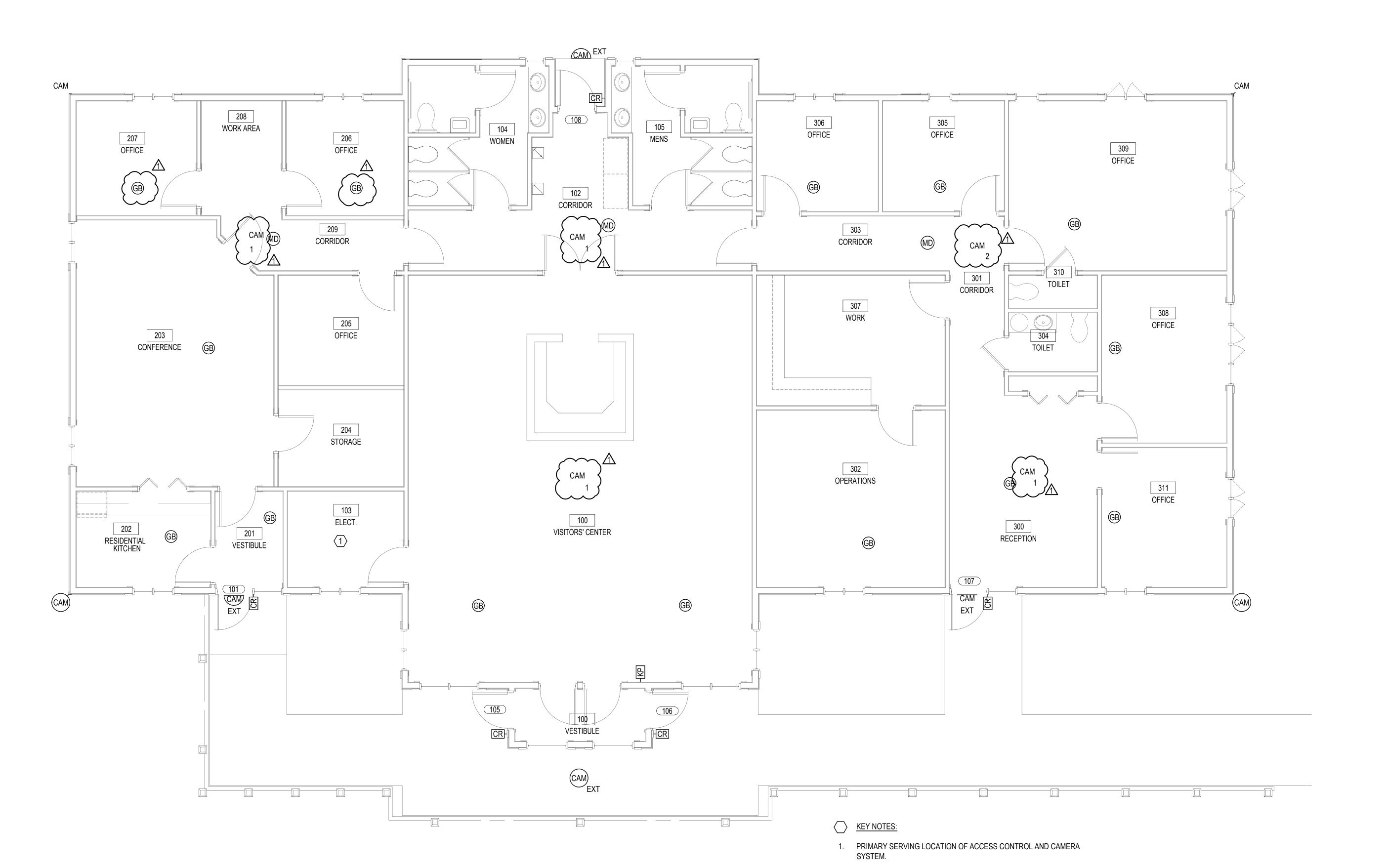
Dated JANUARY 2019

PIC JAL

PM TBG

TY113

e As indicated



SECURITY FLOOR PLAN -

WELCOME CENTER

TY118 SCALE: 1/4"=1'-0"

2. PROVIDE NEW SECURITY SYSTEM CABINET - REFER TO CABINET DETAIL.

REMODE TDC - EMERALD COAST CONVENTION CENTER

TASK ORDER NO. 4 SECURITY OFFICE

ACCESS CONTROLS

DAG ARCHITECTS INC. 1223 AIRPORT ROAD DESTIN, FL 32541

TELEPHONE: 850-837-8152

OWNERSHIP OF SERVICE
ALL REPORTS, PLANS, SPECIFICATIONS, COMPUTER FILES, FIELD DATA, NOTES AND OTHER DOCUMENTS AND INSTRUMENTS PREPARED BY THE CONSULTANT AS AN INSTRUMENT OF SERVICES SHALL REMAIN THE PROPERTY OF THE CONSULTANT. THE CONSULTANT SHALL RETAIN ALL COMMON LAW, STATUTORY AND OTHER RESERVED RIGHTS, INCLUDING THE COPYRIGHT THERETO. PURSUANT TO FLORIDA STATUTES, SECTION 558.0035, AN INDIVIDUAL EMPLOYEE OR AGENT MAY NOT BE HELD INDIVIDUALLY LIABLE FOR NEGLIGENCE.

**BID DOCUMENTS** 

AA-C000745

1250 MIRACLE STRIP PKWY SE FORT WALTON BEACH, FL 32548

**REVISIONS:** Date 05-16-19 Description
ADDENDUM 3

> SECURITY FLOOR PLAN - WELCOME CENTER

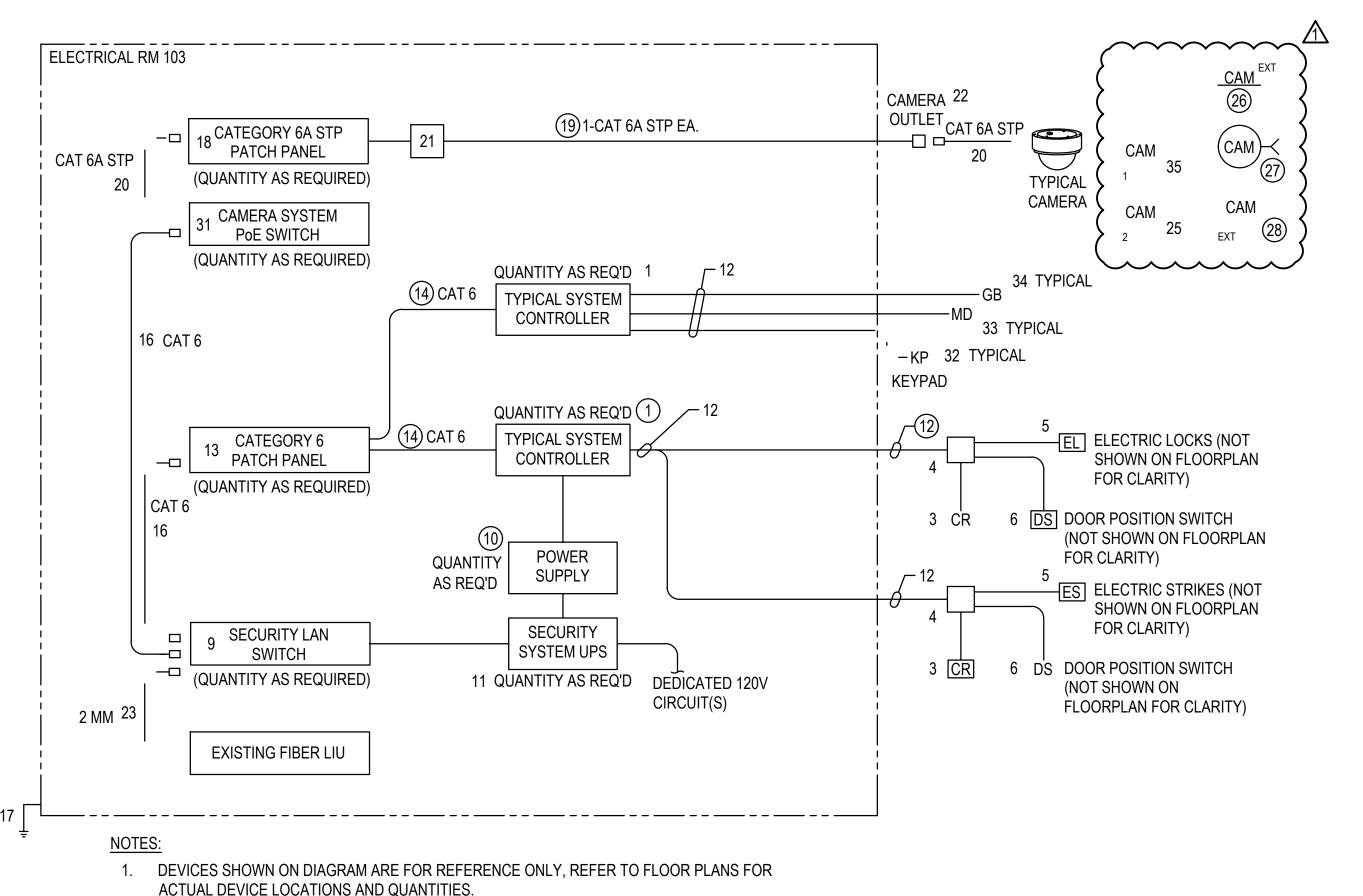
JANUARY 2019 TBG

TY118

DEVICES SHOWN ON DIAGRAM ARE FOR REFERENCE ONLY, REFER TO FLOOR PLANS FOR ACTUAL DEVICE LOCATIONS AND QUANTITIES.

2. CONNECT ALL ACTIVE HARDWARE TO UPS

ELECTRONIC SECURITY SYSTEM (ESS) SINGLE LINE DIAGRAM - CONVENTION CENTER



2. CONNECT ALL ACTIVE HARDWARE TO UPS

ELECTRONIC SECURITY SYSTEM (ESS) SINGLE LINE DIAGRAM - WELCOME CENTER NOT TO SCALE

ESS SINGLE LINE DIAGRAM KEY NOTES:

- 1. ACCESS CONTROL SYSTEM (ACS) MULTI-INTERFACE NODE CONTROLLER, CONNECTED TO DOOR INTERFACE MODULE CONTROLLERS, NETWORK SWITCH, UPS, AND POWER SUPPLIES. RACK MOUNT SWITCH(ES), SERVER(ES), AND UPS.
- DOOR INTERFACE MODULE CONTROLLER.
- 3. PROXIMITY CARD READER. REFER TO DOOR DETAILS AND NOTES
- 4. JUNCTION BOX. REFER TO DOOR DETAILS AND NOTES.
- 5. INTEGRATE ACS WITH ELECTRIC LOCK/STRIKES: ELECTRIC LOCKS/STRIKES PROVIDED BY DOOR HARDWARE VENDOR. REFER TO DOOR DETAILS AND NOTES.
- 6. ACS DOOR POSITION SWITCH. REFER TO DOOR DETAILS AND NOTES.
- 7. SECURITY MANAGEMENT SYSTEM SERVER, REFER TO SPECIFICATIONS.
- 8. SECURITY MANAGEMENT SYSTEM CLIENT WORKSTATION, REFER TO SPECIFICATIONS.
- 9. SECURITY SYSTEM LAN SWITCH. PROVIDE 24-PORT CAT 6 MANAGED NETWORK SWITCH, REFER TO SPECIFICATIONS FOR ADDITIONAL REQUIREMENTS.
- 10. ACCESS CONTROL SYSTEM 12/24VDC POWER SUPPLY PER MANUFACTURER'S RECOMMENDATIONS. REFER TO SPECIFICATIONS FOR ADDITIONAL REQUIREMENTS.
- 11. ACCESS CONTROL SYSTEM UPS; 120V SIZED FOR MINIMUM SIX (6) HOURS BACKUP (OR 15 MINS IF CIRCUIT IS FED BY GENERATOR).
- 12. REQUIRED CABLING, REFER TO MANUFACTURER'S CABLING REQUIREMENTS.
- 13. CATEGORY 6 HORIZONTAL PATCH PANEL WITH 8P8C UTP (UNSHIELDED TWISTED PAIR) MODULAR JACKS, COLOR TO MATCH FACEPLATE JACK; PROVIDE WITH REAR CABLE MANAGERS. LABEL JACKS ACCORDING TO OWNER'S TECHNICAL REPRESENTATIVE'S REQUIREMENTS OR ADHERE TO TIA 606 LABELING STANDARDS. PROVIDE INDICATED PORT QUANTITY.
- 14. CATEGORY 6 HORIZONTAL WIRING; UTP (UNSHIELDED TWISTED PAIR), 4-PAIR, 23 AWG, PLENUM RATED (IF REQUIRED) PER NFPA, MAXIMUM INSTALLED LENGTH 90 METERS (295'), TERMINATED TO T568A PINOUT ARRANGEMENT.
- 15. SECURITY SYSTEM OUTLET WITH CATEGORY 6 8P8C UTP (UNSHIELDED TWISTED PAIR) MODULAR JACKS FOR DATA/VOICE CONNECTIONS, TERMINATED TO T568A PINOUT ARRANGEMENT.
- 16. CATEGORY 6 PATCH CORDS WITH UTP (UNSHIELDED TWISTED PAIR) 8P8C MODULAR PLUG, PRE-MANUFACTURED WITH NO BOOT, FACTORY TERMINATED AND TESTED TO T568A PINOUT ARRANGEMENT. COLOR TO MATCH SYSTEM JACK. PROVIDE QUANTITY OF PATCH CORDS AS REQUIRED PLUS 10% SPARE.
- 17. NO. 6 AWG INSULATED (GREEN) SOLID COPPER GROUNDING CONDUCTOR. BOND TO ALL RACKS / ENCLOSURES WITH TWO HOLE COMPRESSION LUG AND SS LOCKING NUT. ROUTE GROUNDING CONDUCTORS TO DEDICATED SECURITY GROUND BUSBAR. ELECTRICAL CONTRACTOR SHALL RUN GROUNDING CONDUCTOR IN CONDUIT AND BOND SECURITY SYSTEM BUSBAR WITH ELECTRICAL SERVICE GROUND.
- 18. CATEGORY 6A HORIZONTAL PATCH PANEL WITH 8P8C STP (SHIELDED TWISTED PAIR) MODULAR JACKS, COLOR TO MATCH FACEPLATE JACK; PROVIDE WITH REAR CABLE MANAGERS. LABEL JACKS ACCORDING TO OWNER'S TECHNICAL REPRESENTATIVE'S REQUIREMENTS OR ADHERE TO TIA 606 LABELING STANDARDS. PROVIDE INDICATED PORT QUANTITY.
- 19. CATEGORY 6A HORIZONTAL WIRING; STP (SHIELDED TWISTED PAIR), 4-PAIR, 23 AWG, PLENUM RATED (IF REQUIRED) PER NFPA, MAXIMUM INSTALLED LENGTH 90 METERS (295'), TERMINATED TO T568A PINOUT ARRANGEMENT.
- 20. CATEGORY 6A PATCH CORDS WITH UTP (UNSHIELDED TWISTED PAIR) 8P8C MODULAR PLUG, PRE-MANUFACTURED WITH NO BOOT, FACTORY TERMINATED AND TESTED TO T568A PINOUT ARRANGEMENT. COLOR TO MATCH SYSTEM JACK. PROVIDE QUANTITY OF PATCH CORDS AS REQUIRED PLUS 10% SPARE.
- 21. INLINE PoE EXTENDER AS REQUIRED.
- 22. CAMERA SYSTEM "BISCUIT" TYPE OUTLET WITH CATEGORY 6A 8P8C STP (SHIELDED TWISTED PAIR) MODULAR JACK, TERMINATED TO T568A
- 23. FIBER OPTIC PATCH CORD; DUAL STRAND, DIELECTRIC, PRE-MANUFACTURED, FACTORY TERMINATED AND TESTED. PROVIDE QUANTITY AS REQUIRED, PLUS 10% SPARE. PATCH CORD TYPE, MODULE, AND COLOR TO MATCH SERVING DEVICES. CONFIRM ALL PATCH CORD REQUIREMENTS WITH TECHNICAL REPRESENTATIVE (UNO).
- 24. INTERIOR WALL MOUNT FIXED IP CAMERA, 2MP, 180 DEG HORIZ VIEWING ANGLE. PROVIDE PANASONIC WV-S3131L WITH REQUIRED CEILING MOUNT. REFER TO SPECIFICATIONS FOR ADDITIONAL REQUIREMENTS.
- 25. INTERIOR CEILING MOUNT IP CAMERA, 2MP, 180 DEG HORIZ VIEW ANGLE. PROVIDE PANASONIC WV-S3131L WITH REQUIRED CEILING MOUNT.
- REFER TO SPECIFICATIONS FOR ADDITIONAL REQUIREMENTS. 26. EXTERIOR WALL MOUNT FIXED IP CAMERA, 2MP, 180 DEG HORIZ VIEW ANGLE. PROVIDE PANASONIC WV-S2531LN WITH REQUIRED WALL
- MOUNT. REFER TO SPECIFICATIONS FOR ADDITIONAL REQUIREMENTS 27. EXTERIOR CORNER MOUNT FIXED IP CAMERA, 9MP, 360 DEG HORIZ VIEW ANGLE. PROVIDE PANASONIC WV-X4571L WITH REQUIRED CORNER MOUNT. REFER TO SPECIFICATIONS FOR ADDITIONAL REQUIREMENTS
- \_\_\_\_\_ 28. EXTERIOR CEILING MOUNT FIXED IP CAMERA, 5MP, 360 DEG HORIZ VIEW ANGLE. PROVIDE PANASONIC WV-S4550L WITH REQUIRED SOFFIT MOUNT. REFER TO SPECIFICATIONS FOR ADDITIONAL REQUIREMENTS.
- 29. EXTERIOR PENDANT MOUNT FIXED IP CAMERA, 5MP, 360 DEG HORIZ VIEW ANGLE. PROVIDE PANASONIC WV-S4550L WITH REQUIRED PENDANT MOUNT. REFER TO SPECIFICATIONS FOR ADDITIONAL REQUIREMENTS
- 30. NETWORK VIDEO RECORDER SERVER W/ INTEGRATED VMS SOFTWARE. PROVIDE S2 NETWORK NODE VR. REFER TO SPECIFICATIONS FOR ADDITIONAL REQUIREMENTS.
- 31. CAMERA SYSTEM POE LAN SWITCH. 24 PORT (OR 48 PORT AS REQUIRED) WITH POWER INJECTION FOR FAR END DEVICES. REFER TO SPECIFICATIONS FOR ADDITIONAL REQUIREMENTS.
- 32. IDS KEYPAD, SEE FLOOR PLANS FOR LOCATIONS AND DOOR DETAILS FOR ROUGH-IN REQ'S.
- 33. CEILING MOUNTED MOTION DETECTOR, REFER TO FLOOR PLANS FOR LOCATIONS.
- 34. CEILING MOUNTED GLASS BREAK SENSORS, SEE FLOOR PLANS FOR LOCATIONS.
  - 35. INTERIOR CEILING MOUNT IP CAMERA, 5MP, 360 DEG HORIZ VIEW ANGLE. PROVIDE PANASONIC WV-S4150 WITH REQUIRED CEILING MOUNT. REFER TO SPECIFICATIONS FOR ADDITIONAL REQUIREMENTS.
  - 36. INTERIOR CEILING MOUNT IP CAMERA, 9MP, 360 DEG HORIZ VIEW ANGLE. PROVIDE PANASONIC WV-S4170 WITH REQUIRED CEILING MOUNT. REFER TO SPECIFICATIONS FOR ADDITIONAL REQUIREMENTS.

DAG ARCHITECTS INC 1223 AIRPORT ROAD DESTIN, FL 32541 TELEPHONE: 850-837-8152

EPARED BY THE CONSULTANT AS AN INSTRUMENT OF ERVICES SHALL REMAIN THE PROPERTY OF THE CONSULTA THE CONSULTANT SHALL RETAIN ALL COMMON LAW, STATUTORY AND OTHER RESERVED RIGHTS, INCLUDING THE COPYRIGHT THERETO. PURSUANT TO FLORIDA STATUTES, SECTION 558.0035, AN INDIVIDUAL EMPLOYEE OR AGENT MAY

**BID DOCUMENTS** 

REVISIONS: ADDENDUM 3 05-16-19

> SECURITY DIAGRAMS

JANUARY 2019 TBG

TY401

#### **SIGN IN SHEET**

# Security Office Remodeling, Audio-Visual System and Electronic Safety and Security Systems for Convention Center and Welcome Center

ITB TDD 45-19

Pre-Bid Meeting (2) May 9, 2019 @2:30PM (CST)

COMPANY/DEPARTMENT	NAME	TELEPHONE #	EMAIL ADDRESS (PLEASE PRINT CLEARLY)
46 Engineers	Sam King J.	850-243-6723	Sking a hgengineers.com
IET S'ETEMS	Terry Howeve	850-34-8353	thawad@ietsystems.com
Alex Gacia	DAG Archtects	850-6217-4972	Agacic Agachitects.
GLAZE DOUG TAYION	DOUG TAYLOY	850-916-7455	DTAYLOR -DTATION DGCSGULFCOAGI, COM
GLAZE COMMUNICATION	( ) (, )	850 -916 - 7455	rpearson@gcsgolferast-com.
ESB Group	Nic Toylor	251-533-2422	nic@esbaroup.net
Childres Construction	John Daum	850-519-2998	jdaum @ childes-constructure con
Green-Simmons	James Bunner	850-429-0144	Janie @ green-simmons.com
GOERN SIMMONS	Steve Appeasor	850,698,2437	Jamie @ green-simmons.com  Steve @ 951 construct.com
Enpire Buldon Group	David Santitippe	850-554-2500	estimator e empire builders y roup.

#### SIGN IN SHEET

# Security Office Remodeling, Audio-Visual System and Electronic Safety and Security Systems for Convention Center and Welcome Center

ITB TDD 45-19

Pre-Bid Meeting (2)

May 9, 2019 @2:30PM (CST)

COMPANY/DEPARTMENT	NAME	TELEPHONE #	EMAIL ADDRESS (PLEASE PRINT CLEARLY)
De Logan Technology brow	p Josh Logan	850.457.2140	Dosha/ogantechgroup-16.
			-
1			
		·	